# 1.8V Drive Nch+Nch MOSFET US6K4

### Structure

Silicon N-channel MOSFET

### Features

- 1) Two Nch MOSFETs are put in TUMT6 package.
- 2) High-speed switching, Low On-resistance.
- 3) 1.8V drive.

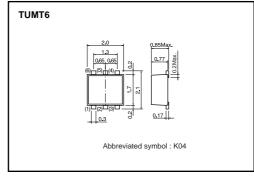
### Applications

Switching

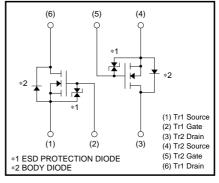
### Packaging specifications

	Package	Taping
Туре	Code	TR
	Basic ordering unit (pieces)	3000
US6K4	·	0

### •Dimensions (Unit : mm)



### Inner circuit



### •Absolute maximum ratings (Ta=25°C) <It is the same ratings for the Tr1 and Tr2>

•					
Parameter		Symbol	Limits	Unit	
Drain-source voltage		Vdss	20	V	
Gate-source voltage		Vgss	±10	V	
Drain current	Continuous	ID	±1.5	A	
Drain current	Pulsed	I <sub>DP</sub> *1	±3.0	A	
Source current	Continuous	ls	0.6	A	
(Body diode)	Pulsed	Isp *1	2.4	A	
Total power dissipation		Pp *2	1.0	W / TOTAL	
		I D	0.7	W / ELEMENT	
Channel temperature		Tch	150	°C	
Range of storage temperature		Tstg	-55 to +150	°C	

∗1 Pw≤10μs, Duty cycle≤1%

\*2 Mounted on a ceramic board

### Thermal resistance

Parameter	Symbol	Limits	Unit
Channel to ambient	Rth(ch-a)*	125	°C/W / TOTAL
	Run(cn-a)	179	°C/W / ELEMENT

\* Mounted on a ceramic board



### Transistors

### ●Electrical characteristics (Ta=25°C)

<lt is the same characteristics for the Tr1 and Tr2>  $\,$ 

Parameter	Symbol	Min.	Тур.	Max.	Unit	Conditions	
Gate-source leakage	Igss	-	_	±10	μΑ	V <sub>GS</sub> =±10V, V <sub>DS</sub> =0V	
Drain-source breakdown voltage	V(BR) DSS	20	_	_	V	I <sub>D</sub> = 1mA, V <sub>GS</sub> =0V	
Zero gate voltage drain current	IDSS	-	-	1	μΑ	V <sub>DS</sub> = 20V, V <sub>GS</sub> =0V	
Gate threshold voltage	VGS (th)	0.3	_	1.0	V	V <sub>DS</sub> = 10V, I <sub>D</sub> = 1mA	
Static drain-source on-state resistance		-	130	180	mΩ	ID= 1.5A, VGs= 4.5V	
	RDS (on)*	-	170	240	mΩ	I <sub>D</sub> = 1.5A, V <sub>GS</sub> = 2.5V	
		-	220	310	mΩ	I <sub>D</sub> = 0.8A, V <sub>GS</sub> = 1.8V	
Forward transfer admittance	Y <sub>fs</sub> *	1.6	-	-	S	V <sub>DS</sub> = 10V, I <sub>D</sub> = 1.5A	
Input capacitance	Ciss	-	110	-	pF	VDS= 10V	
Output capacitance	Coss	-	18	-	рF	V <sub>GS</sub> =0V	
Reverse transfer capacitance	Crss	-	15	-	рF	f=1MHz	
Turn-on delay time	td (on) *	-	5	-	ns	ID= 1.0A	
Rise time	tr *	_	5	_	ns	VDD≒10V	
Turn-off delay time	t <sub>d (off)</sub> *	_	20	-	ns	VGs= 4.5V RL= 10Ω	
Fall time	t <sub>f</sub> *	_	3	_	ns	$R_{GS}=10\Omega$	
Total gate charge	Qg *	-	1.8	2.5	nC	V <sub>DD</sub> ≒10V	
Gate-source charge	Qgs *	_	0.3	-	nC	V <sub>GS</sub> = 4.5V	
Gate-drain charge	Q <sub>gd</sub> *	_	0.3	-	nC	ID= 1.5A	

\*Pulsed

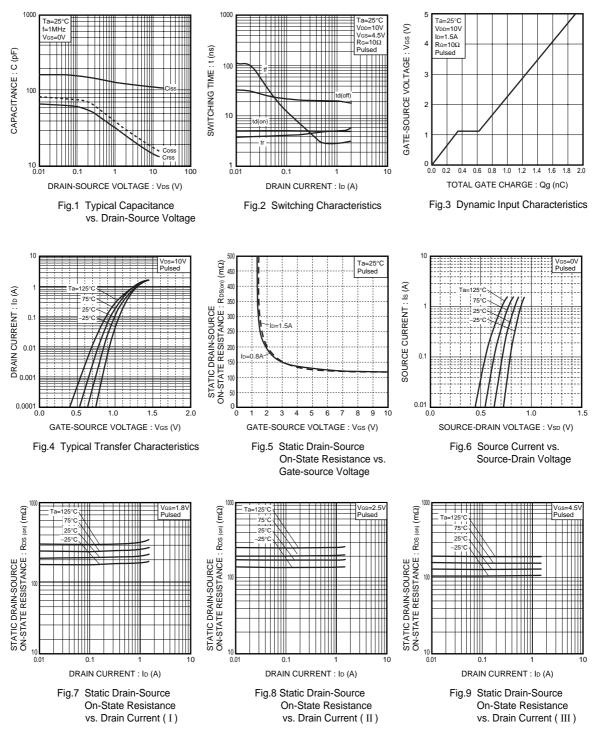
### •Body diode characteristics (Source-drain) (Ta=25°C)

< It is the same characteristics for the Tr1 and Tr2>

Parameter	Symbol	Min.	Тур.	Max.	Unit	Conditions
Forward voltage	Vsd	-	-	1.2	V	Is= 0.6A, V <sub>GS</sub> =0V

### Transistors





#### Notice

This product might cause chip aging and breakdown under the large electrified environment. Please consider to design ESD protection circuit.

rohm

### Notes

- No technical content pages of this document may be reproduced in any form or transmitted by any means without prior permission of ROHM CO.,LTD.
- The contents described herein are subject to change without notice. The specifications for the
  product described in this document are for reference only. Upon actual use, therefore, please request
  that specifications to be separately delivered.
- Application circuit diagrams and circuit constants contained herein are shown as examples of standard use and operation. Please pay careful attention to the peripheral conditions when designing circuits and deciding upon circuit constants in the set.
- Any data, including, but not limited to application circuit diagrams information, described herein are intended only as illustrations of such devices and not as the specifications for such devices. ROHM CO.,LTD. disclaims any warranty that any use of such devices shall be free from infringement of any third party's intellectual property rights or other proprietary rights, and further, assumes no liability of whatsoever nature in the event of any such infringement, or arising from or connected with or related to the use of such devices.
- Upon the sale of any such devices, other than for buyer's right to use such devices itself, resell or
  otherwise dispose of the same, no express or implied right or license to practice or commercially
  exploit any intellectual property rights or other proprietary rights owned or controlled by
- ROHM CO., LTD. is granted to any such buyer.
- Products listed in this document are no antiradiation design.

The products listed in this document are designed to be used with ordinary electronic equipment or devices (such as audio visual equipment, office-automation equipment, communications devices, electrical appliances and electronic toys).

Should you intend to use these products with equipment or devices which require an extremely high level of reliability and the malfunction of which would directly endanger human life (such as medical instruments, transportation equipment, aerospace machinery, nuclear-reactor controllers, fuel controllers and other safety devices), please be sure to consult with our sales representative in advance.

It is our top priority to supply products with the utmost quality and reliability. However, there is always a chance of failure due to unexpected factors. Therefore, please take into account the derating characteristics and allow for sufficient safety features, such as extra margin, anti-flammability, and fail-safe measures when designing in order to prevent possible accidents that may result in bodily harm or fire caused by component failure. ROHM cannot be held responsible for any damages arising from the use of the products under conditions out of the range of the specifications or due to non-compliance with the NOTES specified in this catalog.

Thank you for your accessing to ROHM product informations. More detail product informations and catalogs are available, please contact your nearest sales office.

### **ROHM** Customer Support System

THE AMERICAS / EUPOPE / ASIA / JAPAN

### www.rohm.com

Contact us : webmaster @ rohm.co.jp

Copyright © 2007 ROHM CO.,LTD. ROHM CO., LTD. 21, Saiin Mizosaki-cho, Ukyo-ku, Kyoto 615-8585, Japan TEL : +81-75-311-2121 FAX : +81-75-315-0172

Appendix1-Rev2.0

rohm



## US6K4 - Web Page

**Distribution Inventory** 

Part Number	US6K4
Package	TUMT6
Unit Quantity	3000
Minimum Package Quantity	3000
Packing Type	Taping
Constitution Materials List	inquiry
RoHS	Yes